SPECIFICATION FOR APPROVAL

承 认 书

Description : Magnetic Buzzer

Vender's Part No. : SMB-9655B-12027

Customer's. Part No. :

Serial No. : SAN-2098

Version No. : 1.1

CUSTOMER'S APPROVED SIGNATURE			

SANCO ELECTRONICS CO., LTD.

Rm724, No.22 Lane38, Furong Road, Ningbo Hi-tech park, Ningbo China

TEL: +86-0574-83851068 FAX: +86-0574-83851096

E-Mail: sales@sancoelectronics.com Http://www.sancoelectronics.com

Approved By	Checked By	Made By
		James Li 2010-9-21

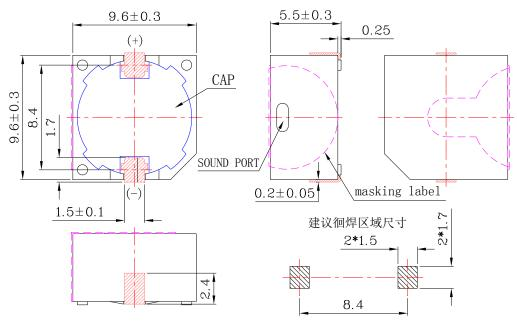
A. SCOPE

This specification applies magnetic buzzer, SMB-9655B-12027

B. SPECIFICATION

No.	ltem	Unit	Specification	Condition
1	Oscillation Frequency	KHz	2.7±0.3	
2	Operating Voltage	VDC	8 ~ 15	
3	Rated Voltage	VDC	12	
4	Current Consumption	mA	MAX. 30	at Rated Voltage
5	Sound Pressure Level	dB	MIN. 80	at 10cm at Rated Voltage
6	Tone Nature		Single	
7	Operating Temperature	$^{\circ}\!\mathbb{C}$	-20 ~ +70	
8	Storage Temperature	$^{\circ}\!\mathbb{C}$	-30 ~ +85	
9	Dimension	mm	9.6x 9.6x H5.5	See appearance drawing
10	Weight (MAX)	gram	1.5	
11	Housing Material		PPS(Black)	
12	Leading Pin		Plated Brass	See appearance drawing
13	Environmental Protection Regulation		RoHS	

C. APPEARANCE DRAWING



Tol : ± 0.3 Unit: mm

SANCO ELECTRONICS CO., LTD.

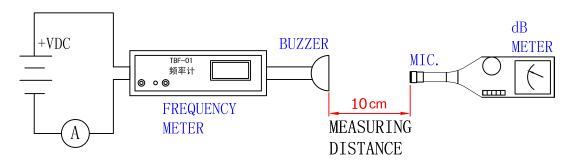
D.TESTING METHOD

Standard Measurement conditions

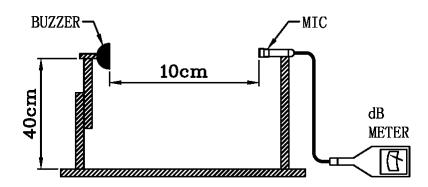
Temperature:25±2°C Humidity:45-65%

Acoustic Characteristics:

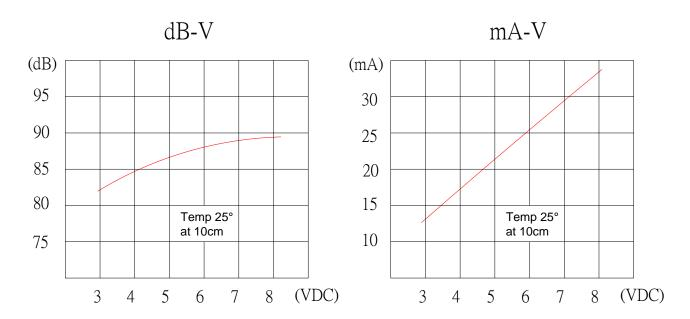
The oscillation frequency, current consumption and sound pressure are measured by the measuring instruments shown below



In the measuring test, buzzer is placed as follows:



E. VOLTAGE / CURRENT / SOUND PRESSURE CHARACTERISTICS

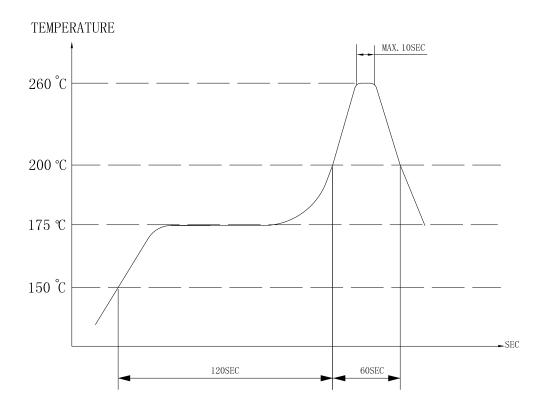


SANCO ELECTRONICS CO., LTD.

F. Soldering Condition

(1)Recommendable reflow soldering condition is as follows (Reflow soldering is twice)

Note: It is requested that reflow soldering should be executed after heat of product goes down to normal.



Heat resistant line

(Used when heat resistant reliability test is performed)

(2) Manual soldering

Manual soldering temperature 350 °C within 5 sec.

G. RELIABILITY TEST

NO.	ITEM	TEST CONDITION AND REQUIREMENT
	High Temperature Test (Storage)	After being placed in a chamber with 85±2°C for 96 hours and then
1		being placed in normal condition for 2 hours.
		Allowable variation of SPL after test: ±10dB.
	Low Temperature Test (Storage)	After being Placed in a chamber with -30±2°C for 96 hours and then
2		being placed in normal condition for 2 hours. Allowable variation of SPL after test: ±10dB.
	Humidity Test	After being Placed in a chamber with 90-95% R.H. at 40±2°C for 96
3		hours and then being placed in normal condition for 2 hours.
		Allowable variation of SPL after test: ±10dB.
		The part shall be subjected to 5 cycles. One cycle shall be consist of:
	Temperature Cycle Test	+70°C
		+25°C +25°C
4		
+		-20°C
		0.5hr 0.5 0.25 0.5 0.5 0.25
		3hours
		Allowable variation of SPL after test: ±10dB.
	Drop Test	Drop on a hard wood board of 4cm thick, any directions ,6 times,
5		at the height of 75cm . Allowable variation of SPL after test: ±10dB.
		After being applied vibration of amplitude of 1.5mm with 10 to 55 Hz
	Vibration Test	band of vibration frequency to each of 3 perpendicular directions for
6		2 hours.
		Allowable variation of SPL after test: ±10dB.
	Solderability Test	Lead terminals are immersed in rosin for 5 seconds and then
7		immersed in solder bath of +300±5°C for 3±1 seconds.
_ ′		90% min. lead terminals shall be wet with solder
		(Except the edge of terminals).
	Terminal Strength	The force of 9.8N(1.0kg) is applied to each terminal in axial direction for
8	Pulling Test	10 seconds.
		No visible damage and cutting off.

TEST CONDITION.

 Standard Test Condition
 : a) Temperature: +5 ~ +35 ℃
 b) Humidity: 45-85%
 c) Pressure: 860-1060mbar

 一般测试条件
 : a) 温度: +5 ~ +35 ℃
 b) 湿度: 45-85%
 c) 气压: 860-1060mbar

 Judgment Test Condition
 : a) Temperature: +25 ± 2 ℃
 b) Humidity: 60-70%
 c) Pressure: 860-1060mbar

 争议时测试条件
 : a) 温度: +25 ± 2 ℃
 b) 湿度: 60-70%
 c) 气压: 860-1060mbar

H. PACKING STANDARD ø330 24 1 Reel: 600PCS 4.0 ± 0.1 2.0 ± 0.1 ø1.5 6.1±0.3 24.0 ± 0.3 16.0±0.2 Carton Box (10 Inner Box) Inner Box (1Layer Reel) 330mm 350mm

330mmx330mmx30mm

350mmx350mmx370mm

Inner Box

Carton Box

SANCO ELECTRONICS CO., LTD.

1x600PCS=600PCS

10x600PCS=6,000PCS