

SPECIFICATIONS:

Voltage rating: 125V AC/DC Current rating: 1A AC/DC

Withstanding Voltage:500V AC/minute Insulation resistance: $100M\Omega$ Min. Temperature range:-40°C To +105°C

Contact resistance:20mΩ Max.

Standards



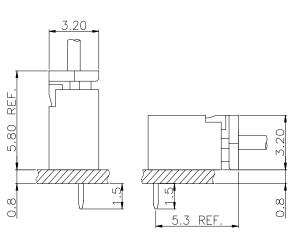
9.11 RFE

Wire To Wire

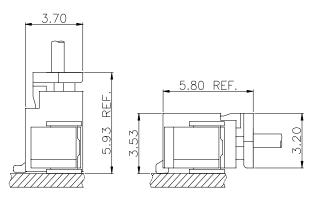


RoHS

Assembly Layout



DIP TYPE Http://www.antenk.com TEL:86-755-27067689



SMT TYPE

E-mail:sales@antenk.com FAX:86-755-27067079



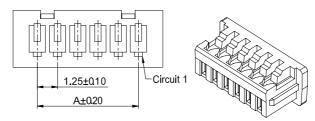
Around You

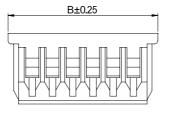
1.25mm Pitch housing connector

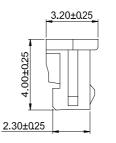
HOUSING

- ·Part NO.:AH1251-xP
- ·Suitable:AT1251T series Terminal
- ·Mates with: AW1251 series Wafer
- ·Material:Nylon 66,UL94V-0

Color:White







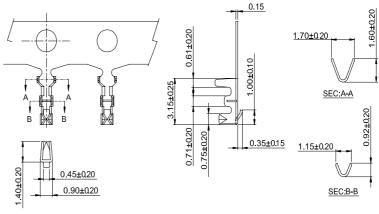
Ordering Information & Dimensions:

Poles	Part No.	Dimensions(mm)		
Pores	rart No.	A	В	
02	AH1251-02P	1.25	4. 25	
03	AH1251-03P	2.50	5. 50	
04	AH1251-04P	3.75	6.75	
05	AH1251-05P	5.00	8.00	
06	AH1251-06P	6. 25	9. 25	
07	AH1251-07P	7.50	10.50	
08	AH1251-08P	8.75	11.75	
09	AH1251-09P	10.00	13.00	
10	AH1251-10P	11. 25	14. 25	
11	AH1251-11P	12.50	15. 50	
12	AH1251-12P	13. 75	16. 75	
13	AH1251-13P	15.00	18.00	
14	AH1251-14P	16. 25	19. 25	
15	AH1251-15P	17.50	20.50	
16	AH1251-16P	18.75	21.75	
17	AH1251-17P	20.00	23.00	
18	AH1251-18P	21. 25	24. 25	
19	AH1251-19P	22. 50	25. 50	
20	AH1251-20P	23. 75	26.75	

1.25mm Pitch crimp terminal connector

TERMINAL

- ·Part NO:AT1251T-xP
- ·Applicable wire:AWG#28-#32
- ·Material:Phosphor Bronze
- ·Finish:Tin Plated or Gold
- ·Used in AH1251 series Housing



Ordering information & Specifications

Circuit 1

Part NO.	Wire Range	Insulation O.D.	Material	Finish	Qty/reel
AT1251T-TP	AWG#28-#32	1.00mm(max)	Phosphor Bronze	Tin over Nickel	15,000 PCS
AT1251T-GP	AWG#28-#32	1.00mm(max)	Phosphor Bronze	Gold over Nickel	15,000 PCS

1.25mm Pitch 180° wafer connector

WAFER

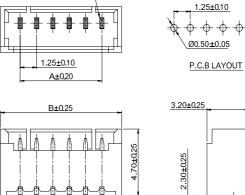
-Part NO:AW1251V-xP

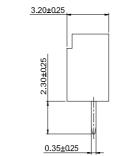
·Material:

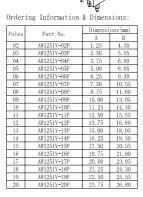
Pin:Phosphor Bronze/Tin over Nickel Insulator:Nylon 66, UL94V-0

·Mates with:AH1251 series Housing

·Color: Ivory







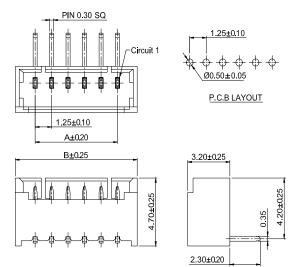
Http://www.antenk.com TEL:86-755-27067689 E-mail:sales@antenk.com FAX:86-755-27067079

5

1.25mm Pitch 90° wafer connector

WAFER

- -Part NO:AW1251R-xP
- ·Material:Pin:Phosphor Bronze/Tin over Nickel Insulator:Nylon 66, UL94V-0
- ·Mates with: AH1251 series Housing
- -Color: Ivory





Ordering Information & Dimensions:

Poles	Part No.	Dimensions(mm)	
rores	rart No.	A	В
02	AW1251R-02P	1. 25	4.30
03	AW1251R-03P	2.50	5. 55
04	AW1251R-04P	3.75	6.80
05	AW1251R-05P	5.00	8.05
06	AW1251R-06P	6.25	9.30
07	AW1251R-07P	7.50	10.55
08	AW1251R-08P	8.75	11.80
09	AW1251R-09P	10.00	13.05
10	AW1251R-10P	11.25	14.30
-11	AW1251R-11P	12.50	15.55
12	AW1251R-12P	13.75	16.80
13	AW1251R-13P	15.00	18.05
14	AW1251R-14P	16. 25	19.30
15	AW1251R-15P	17.50	20.55
16	AW1251R-16P	18.75	21.80
17	AW1251R-17P	20.00	23.05
18	AW1251R-18P	21. 25	24. 30
19	AW1251R-19P	22.50	25. 55
20	AW1251R-20P	23.75	26.80

1.25mm Pitch 180° wafer-smt connector

WAFER

·Part NO:AW1251V-S-xP

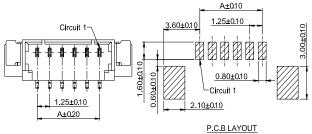
·Material:

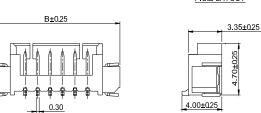
Pin:Phosphor Bronze/Tin over Nickel Solder Tabs:Phosphor Bronze/Tin over Nickel

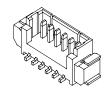
Insulator:Nylon 6T, UL94V-0
•Mates with:AH1251 series Housing

·Color: Ivory

0







Ordering Information & Dimensions:

Poles	Part No.	Dimensions(mm)		
10168	rait no.	A	В	
02	AW1251V-S-02P	1. 25	7. 75	
03	AW1251V-S-03P	2.50	9.00	
04	AW1251V-S-04P	3.75	10.25	
05	AW1251V-S-05P	5.00	11.50	
06	AW1251V-S-06P	6.25	12.75	
07	AW1251V-S-07P	7.50	14.00	
08	AW1251V-S-08P	8.75	15. 25	
09	AW1251V-S-09P	10.00	16.50	
10	AW1251V-S-10P	11. 25	17.75	
11	AW1251V-S-11P	12.50	19.00	
12	AW1251V-S-12P	13.75	20. 25	
13	AW1251V-S-13P	15.00	21.50	
14	AW1251V-S-14P	16. 25	22.75	
15	AW1251V-S-15P	17.50	24.00	
16	AW1251V-S-16P	18.75	25. 25	
17	AW1251V-S-17P	20.00	26.50	
18	AW1251V-S-18P	21.25	27.75	
19	AW1251V-S-19P	22.50	29.00	
20	AW1251V-S-20P	23.75	30. 25	

1.25mm Pitch 90° wafer-smt connector

WAFER

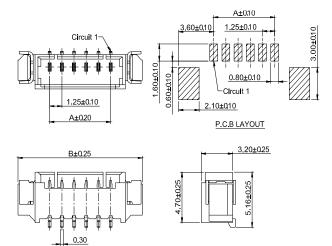
-Part NO:AW1251R-S-xP

·Material:

Pin:Phosphor Bronze/Tin over Nickel Solder Tabs:Phosphor Bronze/Tin over Nickel

Insulator:Nylon 6T, UL94V-0 •Mates with:AH1251 series Housing

·Color: Ivory





Ordering Information & Dimensions:

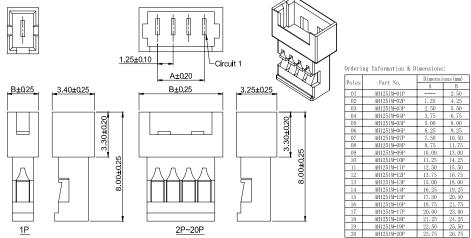
Poles	Part No.	Dimensions(mm	
rores	rart No.	A	В
02	AW1251R-S-02P	1. 25	7.75
03	AW1251R-S-03P	2.50	9.00
04	AW1251R-S-04P	3.75	10.25
05	AW1251R-S-05P	5.00	11.50
06	AW1251R-S-06P	6. 25	12.75
07	AW1251R-S-07P	7.50	14.00
08	AW1251R-S-08P	8.75	15. 25
09	AW1251R-S-09P	10.00	16.50
10	AW1251R-S-10P	11. 25	17.75
-11	AW1251R-S-11P	12.50	19.00
12	AW1251R-S-12P	13.75	20. 25
13	AW1251R-S-13P	15.00	21.50
14	AW1251R-S-14P	16. 25	22.75
15	AW1251R-S-15P	17.50	24.00
16	AW1251R-S-16P	18.75	25. 25
17	AW1251R-S-17P	20.00	26.50
18	AW1251R-S-18P	21. 25	27.75
19	AW1251R-S-19P	22.50	29.00
20	AW1251R-S-20P	23.75	30.25



onnectors Expert Around You

1.25mm Pitch housing connector

HOUSING ·Part NO.:AH1251M-xP ·Suitable:AT1251MT series Terminal ·Mates with:AH1251 series Housing ·Material:Nylon 66,UL94V-0 Color:White



Poles	Part No.	Dimensi	ons(mm)
rores	rart No.	A B	
01	AH1251M-01P		2.50
02	AH1251M-02P	1.25	4.25
03	AH1251M-03P	2.50	5, 50
04	AH1251M-04P	3, 75	6.75
05	AH1251M-05P	5.00	8.00
06	AH1251M-06P	6. 25	9.25
07	AH1251M-07P	7.50	10.50
08	AH1251M-08P	8.75	11.75
09	AH1251M-09P	10.00	13.00
10	AH1251M-10P	11.25	14. 25
11	AH1251M-11P	12, 50	15, 50
12	AH1251M-12P	13.75	16.75
13	AH1251M-13P	15.00	18.00
14	AH1251M=14P	16. 25	19. 25
15	AH1251M-15P	17.50	20.50
16	AH1251M-16P	18.75	21.75
17	AH1251M-17P	20.00	23.00
18	AH1251M-18P	21. 25	24. 25
19	AH1251M-19P	22.50	25. 50

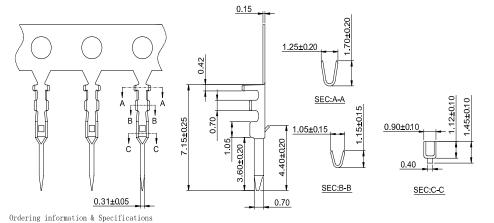
1.25mm Pitch crimp terminal connector

TERMINAL

Part NO:AT1251MT-xP ·Applicable wire:AWG#28-#32 ·Material:Phosphor Bronze

·Finish:Tin Plated or Gold

·Used in AH1251M series Housing



Part NO.	Wire Range	Insulation O.D.	Material	Finish	Qty/reel
AT1251MT-TP	AWG#28-#32	1.00mm(max)	Phosphor Bronze	Tin over Nickel	15,000 PCS
AT1251MT-GP	AWG#28-#32	1.00mm(max)	Phosphor Bronze	Gold over Nickel	15,000 PCS