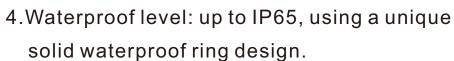


# **Benefits**

- 1.MH/HPS/HID/MHL/CFL lamp retrofit.
- 2. Screw Base Direct Install by bypass ballast.
- 3.100% Pure Aluminum Die-casting Heat Sink.



5. Universal Base E26/E27 E39/E40.

6.CE ROHS listed.









BB-HJD-XXX-F

### **Features**

- 1. Beam angle: 360 degrees.
- 2. Aluminum die-casting heat sinks is good for heat dissipation.
- 3. It's major to replace the CFL/MH/HID/HPS.
- 4. Green, energy saving, long and reliable life of 50,000 hours.
- 5. No RF interference, No IR/UV radiation, no mercury pollution.
- 6. Wide colour availability in degrees Kelvin(K),2700-6700K.
- 7. Streamline exterior design, beautiful appearance.
- 8. Environment friendly, energy saving (70~80%).
- Special circuit design, each LED work separately, avoiding the single broken LED influence problem.







#### **Application**

- 1. Sports Light/Post Top Light.
- 2. Flood Light/Pole Light.
- 3. Warehouse Lighting.
- 4. Roadway Light/Street Light/Billboard Light.
- 5. Other applicationoadway.



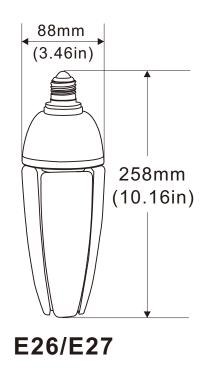


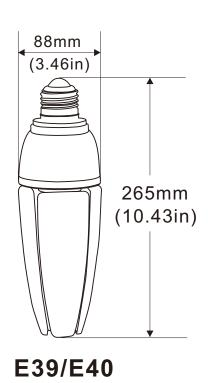


# SPECIFICATIONS

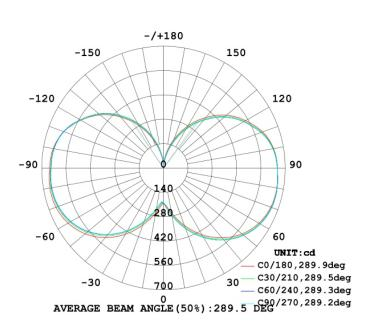
Power	30W	40W	50W			
Model	BB-HJD-30W-F	BB-HJD-40W-F	BB-HJD-50W-F			
Luminous Flux	3600lm	4800lm	6000lm			
Replacement	HPS 100W	HPS 150W	HPS 200W			
Light Source	SMD LED					
Luminous Efficacy	>120lm/w					
Operation Temp.	-40 to +45℃					
ССТ	2700K SW / 3000K WW / 4100K NW / 5000K DW / 5700K CW					
CRI	85					
Life Span	50,000 hours at 25℃					
Voltage	100-277VAC/50-60Hz					
Driver	Internal Power Supply					
IP	65					
Beam Angle	360°					
Lamp Base	E26/E27 E39/E40					
PF	>0.95					
Warranty	3Years					

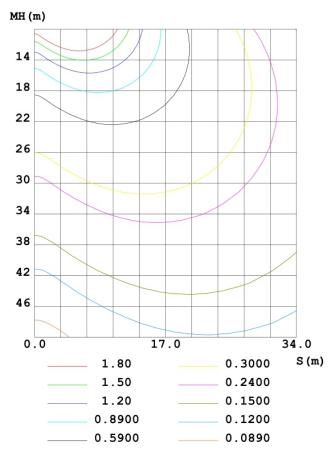
# **DIMENSIONAL DRAWING**





## **LUMINOUS INTENSITY DISTRIBUTION**





### **PROJECTS**

By using our 30W LED Corn Bulb to replace 100W Metal Halide bulb for garden hall path lighting fixtures, the customer is now able to save a lot per month from his electric bill.



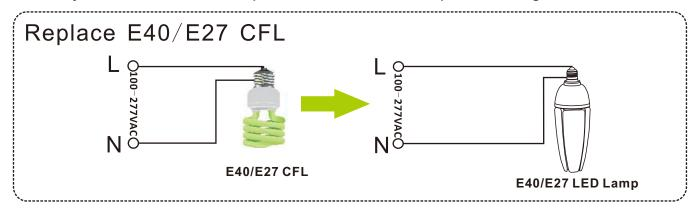
30W LED = 100W MH

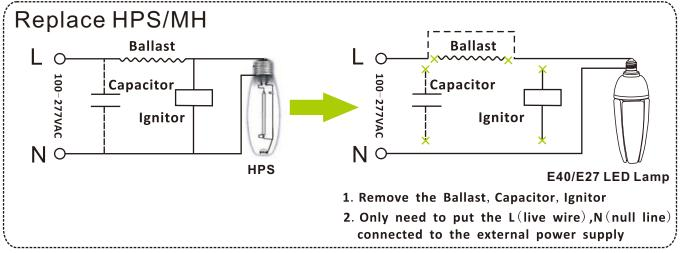
#### Note:

- Don't take the LED lamp apart.
- The LED lamp must work under the right voltage according to the specification.
- Must remove the Ballast, Capacitor, Ignitor before installing our LED Light.

### **INSTALLATION**

Normally. The traditional lamp has the ballast or capacitor or ignitor, like HPS,MH.





When LED Corn Light installed in enclosed fixture, please make sure fixture diameter enough big for heat dissipation.



# **PACKING INFO**



Packaging unit	Carton Size(mm) (L*W*H)	N.W	G.W	Volume weight
1pc/CTN	115*115*315mm	1.1kg	1.5kg	1.5kg
12pcs/CTN	640*370*260mm	13.2kg	14.0kg	14.5kg